NAME:	DATE:
ADM NO:	CANDIDATE'S SIGNATURE:

231/2 BIOLOGY PAPER 2 (THEORY) TIME: 2 HOURS TERM TWO FORM THREE

INSTRUCTIONS TO CANDIDATES

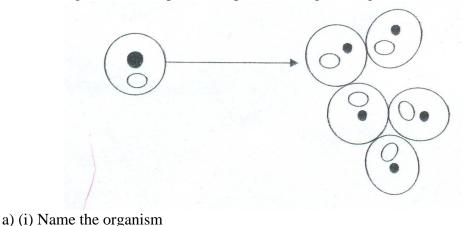
- 1. Write your name and Admission number in the spaces provided above.
- 2. Sign and write the date of examination in the space provided above.
- 3. The paper consists of **Sections A** and **B**.
- 4. Answer ALL questions in Section A in the space provided.
- 5. In Section B answer question 6 (compulsory) and either 7 or 8 in the space provided.
- 6. Candidates should check the question paper to ascertain that all the pages are printed as indicated and no question is missing.

FOR EXAMINERS USE ONLY

SECTION	QUESTION	MAXIMUM SCORE	CANDIDATES SCORE
Α	1	08	
	2	08	
	3	08	
	4	08	
	5	08	
В	6	20	
	7	20	
	8	20	
	TOTAL	80	

SECTION A

1. The diagram below represents a process in a given organism.



a) (i) Name the organism	(1mk)		
(ii) Identify the process that is shown to be taking place.	(1mk)		

` /	J 1	01	`	′	

(iii) State the econ	omic importance	e of organisms	found in the	kingdom whi	ch the organis	ms shown a	bove
belong						(2mks)	

b) (1) Define the term specie	S	(2)	mks)

(ii) State two principles of binomial nomenclature	(2mks)

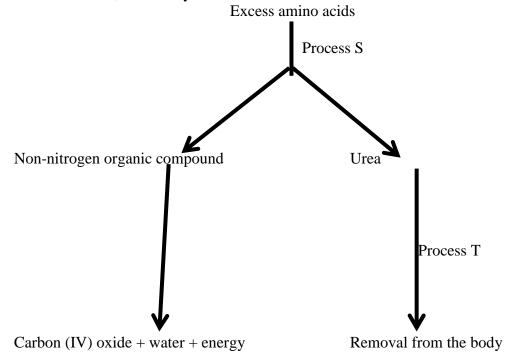
.....

2. The information given below was obtained in a certain ecosystem

Organism	Biomass
Green plants	95
Lizards	15
Praying Mantis	7
Predatory birds	14
Moths	20
Grass hoppers	30
Herbivorous bugs	18

a)	Construct a labeled pyramid of biomass	(2mks)
b) (i)	Construct four step food chains	(2mks)
(ii) State two ways in which energy is lost in an ecosys	tem (2mks)
•••••		
•••••		
•••••		
(ii	i) From the data given above state two groups of anim	mals competing for the same resource (2mks)
•••••		
•••••		
•••••		
•••••		

3. Proteins are present in a balanced diet. They are broken down into amino acid, the body cannot store amino acids, and so any excess amino acids are metabolized as shown below.



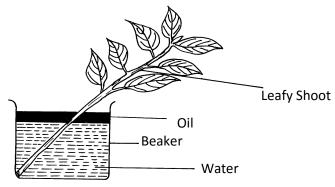
a) Names the process S and T, stating the organ in which each occurs.

Process	Name	Organ
S		
T		

(4 mks)

b)	Describe how urea is transported to the site of removal from the body. (2 mks)		
c)	State the type of respiration shown, giving a reason to explain your answer	(2 mks)	

4. An experiment shown below was set-up to investigate a certain physiological process in plants:



a) What process was being investigated	(1 mk)
b) Give the role of the oil layer in this experiment	(1 mk)
c) (i) What observation did the students make after leaving the set-up in bright sunlig	tht for two hours (1 mk)
(ii) Explain the observation in (c)(i)above	(1 mk)
d) What effect will the following have on the observation made:-	
i) Fanning the shoot	(1 mk)
ii) Removing all the leaves from the shoot	(1 mk)
iii) Placing the set-up in the dark	(1 mk)
e) Suggest a suitable control for this experiment	(1 mk)
5. The diagram below represents a bread mould. Stolon	
Developing sporangium Stolon Hyphae penetration	= ng food

a) (i) Name the Kingdom to which bread mould belongs.	(1 mk)					
(ii) Givethree distinguishing characteristics of the Kingdom named in (a)(i) above. (3 mks)						
b) Give four general characteristics of Class Mammalia (4 mks)						

SECTION B

6. Two persons X and Y drunk volume of concentrated solutions of glucose. The amount of glucose in their blood was determined at intervals. The results are as shown in the table below.

Time (Min)	Glucose level in blood (mg/100cm ³)	
	X	Y
0	87	84
15	112	123
30	139	170
45	116	188
60	100	208
90	95	202
120	92	144
150	88	123

a)	On the grid provided, plot graphs of glucose level in the blood of X and Y against time, o axis.	n the same (8mks)
b)	What was the concentration of glucose in blood of X and Y at 20^{th} minute X	(2 mks)
	Y	
c)	Suggest why the glucose level in person X stopped rising after 30 minutes while that of person rising	erson Y kep (2mks)
d)	Account on decrease in glucose level in person X after 30 minutes and Y after 60 minutes	
e)	Name the compound that stores energy released during oxidation of glucose in cells	(1mk)
f)	Explain what happens to excess amino acids in man (2mks)	

g	State the assimilation of fatty acids and glycerol in man (1mk)	
7	Describe how the human male reproductive system is adapted to its function	(20mks)
	Describe the process of digestion that takes place when one eats an egg and ugali.	(20 mks)