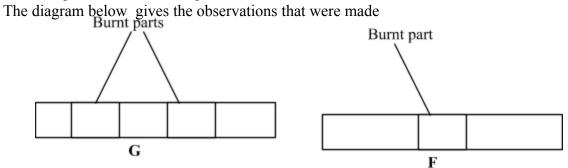
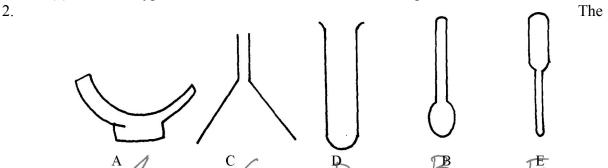
Introduction to chemistry

1. Wooden splints **F** and **G** were placed in different zones of a Bunsen burner flame.

The diagram below, gives the observations that were made



- (a) Explain the difference between F and G
- (b) Name the type of flame that was used in the above experiment



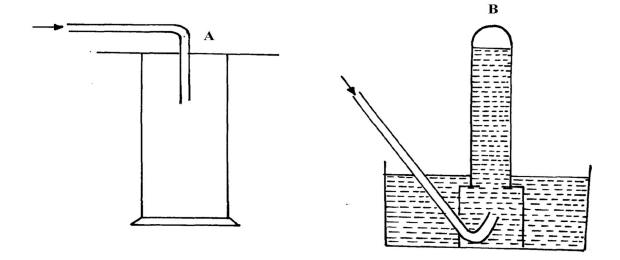
diagrams below represent a list of apparatus which are commonly used in a chemistry laboratory:-

A B C D E

(a) Give the correct order of the apparatus, using the **letters only**, to show the correct arrangement

that can be used to prepare and investigate the nature of PH of a sample of onion solution

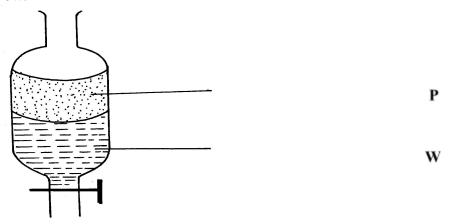
- (b) Name **one** chemical substance and apparatus that is needed in this experiment
- 3. (a) When the air-hole is fully opened, the bunsen burner produces a non-luminous flame. Explain
 - (b) Draw a labelled diagram of anon-luminous flame
- 4. (a) What is a drug?
 - (b) Give **two** drugs that are commonly abused by the youth.
- 5. The diagram below shows three methods for collecting gases in the laboratory



- (a) Name the methods **A** and **B**
- (b) From the methods above, identify **one** that is suitable for collecting sulphur (IV) oxide.

Explain

6. A mixture of hexane and water was shaken and left to separate as shown in the diagram below:



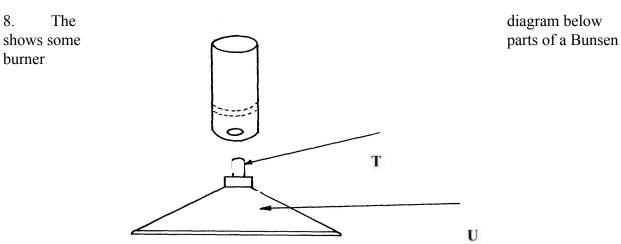
State the identity of;

(i) **P** (ii) **W**

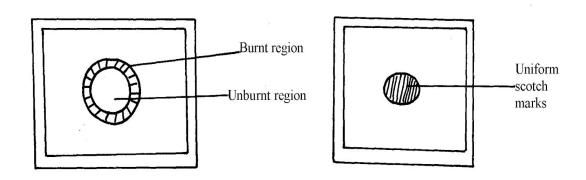
7. The diagrams below are some common laboratory apparatus. Name each apparatus and state its use

| Diagram | Name | Use |
|---------|------|-----|
| | | |





Explain how the parts labelled T and U are suited to their functions



9. The diagram below shows the appearance of two pieces of paper placed in different parts of a non-luminous flame of a Bunsen burner and removed quickly before they caught fire.

- (a) What do the experiments show about the outer region of the flame?
- (b) From the above experiment, which part of the flame is better to use for heating? Give a reason
- 10. A crystal of copper (II) sulphate was placed in a beaker of water. The beaker was left standing for

two days without shaking. State and explain the observations that were made.

11. Study the information in the table below and answer questions that follow.

(Letters given are not real symbols)

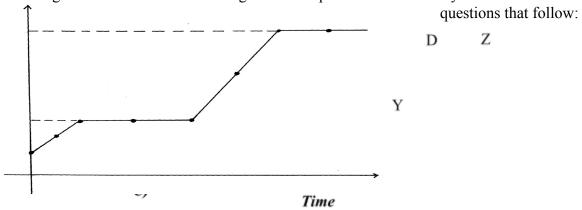
| Ions | Electron arrangement | Ionic radius (nm) |
|------------------|----------------------|-------------------|
| A^+ | 2.8 | 0.95 |
| \mathbf{B}^{+} | 2.8.8 | 0.133 |
| C^{2+} | 2.8 | 0.065 |

Explain why the ionic radius of:-

- (a) B⁺ is greater than that of A⁺
 - (b) C^{2+} is smaller than the of A^+

Simple classification of substances

1. The diagram below shows the heating curve of a pure substance. Study it and answer the



- (a) What physical changes are taking place at points **X** and **Z**?
- (b)Explain what happens to the melting point of sodium chloride added to this substance
- 2. (a) State **two** differences between luminous flame and non-luminous flame
 - (b) It is advisable to set a Bunsen burner to luminous flame prior to an experiment. Explain
- 3. The paper chromatography of a plant extract gave the following results:

| Solvent | Number of spots |
|---------|-----------------|
| X | 6 |
| Y | 2 |
| Z | 3 |

- (a) Which is the most suitable solvent for purifying the extract? Explain
- (b) Ball pen cannot be used to mark solvent front in the above chromatography. Explain
- 4. Name the process which takes place when:
 - (a) Solid Carbon (Iv) Oxide (dry ice) changes directly into gas
 - (b) A red litmus paper turns white when dropped into chlorine water
 - (c) Propene gas molecules are converted into a giant molecule
- 5. A sample of copper turnings was found to be contaminated with copper (II) oxide.

Describe

- how a sample of copper metal can be separated from the mixture
- 6. Copper (II) oxide and charcoal are black solids. How would you distinguish between the two solids?
- 7. a) What is chromatography?
 - b) Give **two** applications of chromatography
- 8. The two elements **P** and **R** were separately burned in air, the products gave the results recorded in the table below:

| ELEMENTS PHYSICAL STATE AT ROOM TEMPERATURE | P SOLID | R SOLID |
|---|-------------------------|-------------------------------------|
| Physical states of products | White solid powder only | Colourless gases L and M |
| Nature of solutions in water | Basic | L strongly acidic M slightly acidic |

- (a) Suggest the identity of element **R**.
- (b) Describe how the nature of the solutions of the of the oxides were determined
- 9 The diagram below represents a paper chromatography for the three brands of soft drinks containing banned artificial food additives.

| | 6 | 7 | |
|-----------------------|---|---|---|
| | | 5 | |
| 4 | 2 | 3 | |
| | | | |
| 1 | | | |
| | A | В | C |
| BRANDS OF SOFT DRINKS | | | |

A and C found to contain the banned artificial food additives. Which numbers indicate

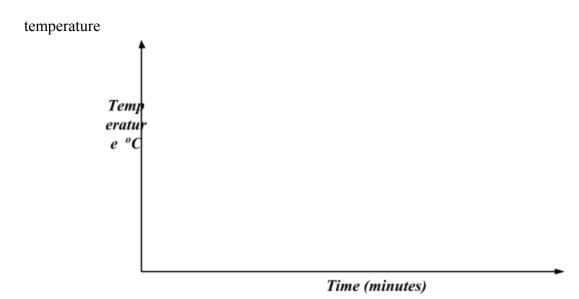
banned artificial food additives?

the

10. Without using any laboratory chemical, describe a simple laboratory experiment to distinguish

between calcium hydrogen carbonate and sodium hydrogen carbonate

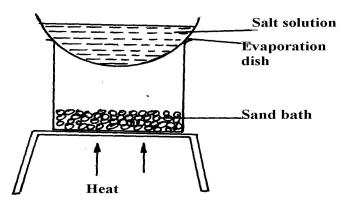
- 11. Substance **Q** has a melting point of 15°C and boiling point of 70°C.
 - (a) On the same axes, draw the melting point and boiling point graph for **Q** and the room



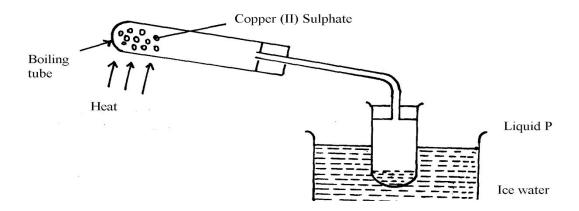
- (b) State the physical state of substance **Q** at room temperature
- 12. Cooking oils comprise of a mixture of compounds which have a boiling point range of 23°C to 27°C.
 - (i) What evidence is then to support the statement that cooking oil is a mixture?

(ii)Name another experimental technique that could be used to confirm your answer in part (i) above

13. A form 1 student carried out the separation as shown in the set-up below:-



- (i) Identify the method above.....
- (ii) Give one of its disadvantages
- (iii) Name a mixture which can be separated by the set-up above
- 14. What is meant by melting point and boiling point of a substance?
- 15. The apparatus below were used by a student to study the effect of heat on hydrated copper II sulphate



| (a) What is the role of | of the ice cold water | | |
|--------------------------|-----------------------|------|--|
| (b) Name liquid P | | | |

(c) What observation is made in the boiling tube

The diagram below shows chromatograms of blood samples obtained from three athletes. 17. One athlete used illegal drug M improve to performance competition. in Filter paper В С Drugs Α

Athletes

| 18. | (b)Identify the athlete wl | d M no used illegal drug cocesses as chemical changes or physical changes |
|-----|-------------------------------|---|
| | Process | physical or chemical |
| | Neutralization | *************************************** |
| | Sublimation | |
| | Fractional distillation | |
| | Displacement reaction | |
| 19. | Give two reasons why a | luminous flame is not used for heating purposes |
| 20. | Classify the following pr | ocesses as chemical changes or physical changes |

Classify the following processes as chemical changes or physical changes

Process physical or chemical

| 110003 | physical of chemical |
|-------------------------|----------------------|
| Neutralization | |
| Sublimation | |
| Fractional distillation | |
| Displacement reaction | |

- 21. Give **two** reasons why a luminous flame is not used for heating purposes
- 22. State **two** criteria for determining the purity of a substance

Drug

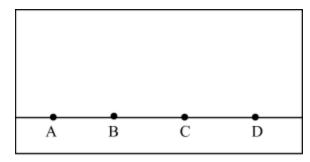
| Substanc | Water | Concentrated | Concentrated |
|----------|-------|-------------------|------------------|
| e | | sulphuric(VI)acid | sodium hydroxide |

| Ethene | Slightly | Soluble | Insoluble |
|---------|------------------|--------------|--------------|
| | soluble | | |
| Ammonia | Very soluble | Very soluble | Very soluble |
| Hydroge | Slightly soluble | Insoluble | Insoluble |
| n | | | |

- 23. Study the information in the table below and answer the questions.
 - i) A mixture contains ethene, Hydrogen and ammonia gases. Explain how a sample of hydrogen gas can be obtained from this mixture.

24. a)i) The diagram below show spots of a pure substance **A**, **B**, and **C** on a chromatography

paper. Spot **D** is that of a mixture



After development A, B, and C were found to have moved 8cm, 3cm and 6cm respectively.

D had separated into two spots which had moved 6cm and 8cm

On the diagram above;

- I. Label the baseline (origin)
- II. Show the positions of all the spots after development
- ii) Identify the substances present in mixture **D**
- b) Describe how solid ammonium chloride can be separated from a solid mixture of ammonium chloride and anhydrous calcium chloride
- c) The table below shows liquids that are miscible and those that are immiscible

| Liquid | $\mathbf{L_3}$ | $\mathbf{L_4}$ |
|--------|----------------|----------------|
| L_1 | Miscible | Miscible |
| L_2 | Miscible | Immiscible |

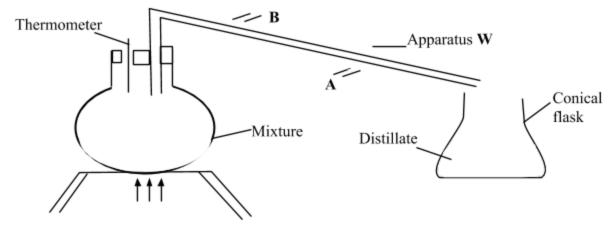
Use the information given in the table to answer that questions that follow;

- i) Name the method that can be used to separate L₁ and L₂ from a mixture of the two
- ii) Describe how a mixture of L₂ and L₄ can be separated
- 25. A student left some crushed fruit mixture with water for some days. He found the mixture

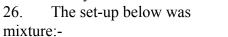
had fermented. He concluded that the mixture was contaminated with water and ethanol with

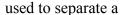
boiling point of 100°C and 78°C respectively. The set-up of apparatus below are used to separate

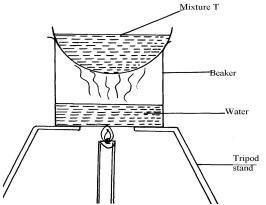
the mixture.



- (i) Name the piece of apparatus labelled W
- (ii) What is the purpose of the thermometer in the set-up?
- iii) At which end of the apparatus **W** should tap water be connected?.....
 - (iv) Which liquid was collected as the first distillate? Explain
 - (v) What is the name given to the above method of separating mixture?
 - (vi) State **two** applications of the above method of separating mixtures
 - (vi) What properties of the mixture makes it possible for the component to be separated by the above methods?



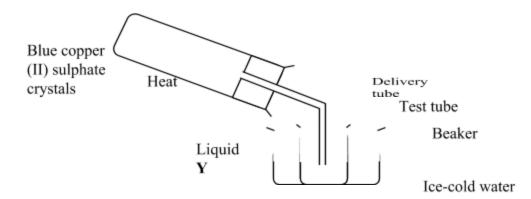




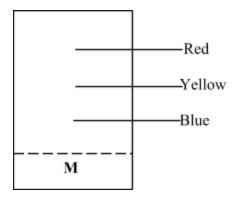
(a) Name the apparatus missing in the set-up

- (b) Give **one** example of mixture **T** (c) What is the name of this method of separation

27. a) The diagram below shows a set – up used by a student to find out what happens when Copper (II) sulphate crystals are heated.



- (i) State the observations made when the blue copper (II) sulphate crystals are heated.
- (ii) Identify liquid Y and write an equation for its formation.
- b) Pellets of sodium hydrogen and anhydrous Copper (II) sulphate were put in separate Petri-dishes and left in the open for two hours. Explain the observation in each Petri-dish.
- 28. The chromatography below shows the constituents of a flower extract using an organic solvent:-



- (a) (i) Name a possible organic solvent you can use for this experiment
 - (ii) State **one** property that makes the red pigment to move the furthest distance from

M

- (iii) Describe how one could get a sample of yellow pigment
- (iv) On the diagram indicate solvent front
- (b) Describe how Aluminium chloride can be separated from a mixture of aluminium chloride

and sodium chloride

29. Study the information below and answer the questions that follow:

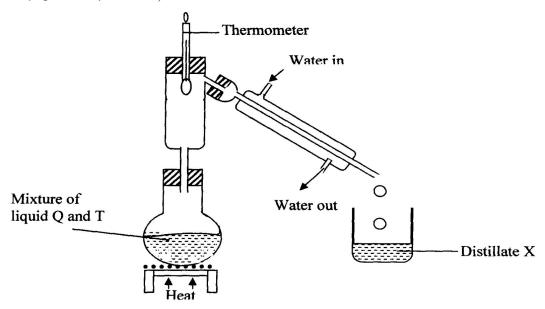
| Solid | Cold water | Hot water |
|-------|------------|-----------|
| R | Soluble | Soluble |
| V | Insoluble | Insoluble |
| S | Insoluble | Insoluble |

Describe how the mixture of solid **R**, **S**, and **V** can be separated

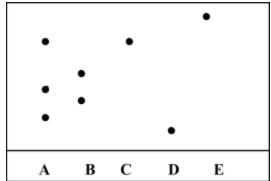
30. Given a mixture of lead (II) oxide, ammonium chloride and sodium chloride, describe how this

mixture can be separated to obtain a sample of each.

31. The setup below was used to separate two miscible liquids \mathbf{Q} and \mathbf{T} (Boling points; $\mathbf{Q} = 98^{\circ} \,\mathrm{C}$, $\mathbf{T} = 78^{\circ} \,\mathrm{C}$)



- (a) Identify the mistakes in the setup above
- (b)Identify Distillate X
- 32. Name the process which takes place when:
 - a) Solid Carbon (IV) oxide (dry ice) changes directly into gas.
 - b) A red litmus paper turns white when dropped into chlorine water.
 - c) Propene gas molecules are converted into a giant molecule.
- 33. The following diagram shows a paper chromatogram of substances A, B, C, and D which are coloured



- (a) Indicate the solvent front on the chromatogram
- (b) Which substance is pure?
- (c) Substance E is a mixture of C and D. Indicate its chromatogram in the diagram
- 34. Study the information below and answer the following questions. A mixture contains three

solids A, B, and C. The solubility of these solids in different liquids is as shown below:-

| Solid | Water | Alcohol | Ether |
|-------|-----------|-----------|--------------|
| A | Soluble | Insoluble | Insoluble |
| В | Insoluble | Soluble | Very soluble |
| C | Soluble | Soluble | Insoluble |

Explain how you will obtain sample C from the mixture

35. State and explain the observations made when iodine crystals is heated in a boiling tube?

Acids, bases and combustion

1. The table below shows solutions **A**, **B** and **C** are tested and observations records as shown:

| Solution | Observations on indicator |
|----------|----------------------------------|
| A | Methyl orange turns yellow |
| В | Phenolphthalein turns colourless |
| C | Litmus turns purple |

- (a) Using the table above, name an acid
- (b) How does the pH value of 1M potassium hydroxide solution compare with that of 1M aqueous ammonia? Explain
- 2. The information below gives PH values of solutions V, W, X, Y Z

| Solution | PH values |
|----------|-----------|
| V | 2 |
| W | 6.5 |
| X | 11 |
| Y | 14 |
| Z | 4.5 |

- (a) Which solution is likely to be:
 - (i) Calcium hydroxide?
 - (ii) Rain water?
- (b) Which solution would react most vigorously with Zinc carbonate
- 3. a) Complete the table below to show the colour of the given indicator in acidic and basic solutions.

| Indicator | Colour in | Colour in | | |
|-----------------|-----------------|----------------|--|--|
| | Acidic Solution | Basic Solution | | |
| Methyl Orange | | Yellow | | |
| Phenolphthalein | Colourless | | | |

- b) How does the PH value of 0.1M potassium hydroxide solution compare with that of 0.1M aqueous ammonia? Explain.
- 4. Use the information given below to answer the questions that follow:

| Solutio | G | Н | Ι | J | K |
|---------|-----|-----|------|-----|-----|
| n | | | | | |
| pН | 1.5 | 6.5 | 13.0 | 7.0 | 8.0 |

(a) Which of the solutions would be used to relieve a stomach upset caused by indigestion?

- (b) Which solution is likely to be:
 - (i) Dilute sulphuric acid?
 - (ii) Sodium hydroxide solution?
- 5. Solid copper (II) oxide is a base although it does not turn litmus paper to blue. Explain
- 6. Below are the pH values of 4 types of medicine represented by letters **P**, **Q**, **R** and **S**

| MEDICIN | pН |
|---------|--------|
| E | VALUES |
| P | 7.0 |
| Q | 5.0 |
| R | 8.0 |
| S | 6.0 |

- a) It is not advisable to use **S** when a patient has indigestion .Explain
- b) What is the role of chemistry in drug manufacture
- 7. Explain why very little Carbon (IV) oxide gas is evolved when dilute sulphuric (VI) acid is added to lead (II) carbonate
- 8. State **one** commercial use of Calcium Oxide
- 9. The following data gives the **pH** values of some solutions

| Solution | pН |
|----------|------|
| P | 14.0 |
| Q | 6.8 |
| R | 2.5 |

- (a) What colour change would occur in solution **P** on addition of two drops of phenolphthalein indicator?
- (b) State the pH value of a resulting solution when equal moles of solution ${\bf P}$ and ${\bf R}$ react
- 10. In an experiment, ammonia gas was prepared by heating ammonium salt with an alkali. After drying, ammonia gas was collected at room temperature and pressure.
 - (a) What is meant by the term alkali?
- (b) Explain using physical properties of the gas why ammonia is not collected by downward

delivery

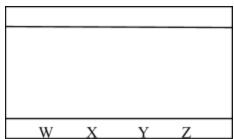
11. The table shows the colours obtained when some indicators are added to solutions:-

| Solution | Blue litmus paper | Indicator W |
|-------------------|-------------------|-------------|
| Distilled water | | Colourless |
| Calcium hydroxide | Blue | Pink |
| Nitric acid | | Colourless |

- (a) Complete the table by filling in the missing colours
- (b) Identify indicator W

- 12. (a) Flower extracts can be used as Acid-base indicators. Give **two** limitations of such indicators
- (b) The diagram below shows spots of pure substances \mathbf{W} , \mathbf{X} , and \mathbf{Y} on a chromatography

paper. Spot **Z** is that of a mixture



After development \mathbf{W} , \mathbf{X} , and \mathbf{Y} were found to have moved 9cm^3 , 4cm^3 and 7cm^3 respectively.

Z has separated into two spots which have moved 7cm³ and 9cm³:-

On the diagram:-

- I. Label the baseline and solvent front
- II. Show the position of all the spots after development
- III. Identify the substances present in mixture **Z**
- 13. A beekeeper found that when stung by a bee, application of a little solution of sodium hydrogen carbonate helped to relieve the irritation of the affected area. Explain
- 14. 10g of sodium hydrogen carbonate were dissolved in 20cm³ of water in a boiling tube. Lemon

juice was then added dropwise with shaking until there was no further change.

- (a) Explain the observation which was made in the boiling tube when the reaction was in progress
- (b) What observations would be made if the lemon juice had been added to copper turnings in

a boiling tube?

15. (a) Complete the table below to show the colour of the given indicator in acidic and basic solutions:

| Indicator | Colour in acidic solution | Basic solution |
|-----------------|---------------------------|-----------------------|
| Methyl orange | Pink | |
| Phenolphthalein | | Pink |

16. Solutions can be classified as acids, bases or neutral. The table below shows solutions and their

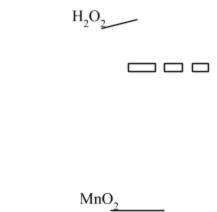
pH values:-

| Solutions | PH VALUES |
|-----------|-----------|
| K | 1.5 |
| L | 7.0 |
| M | 14.0 |

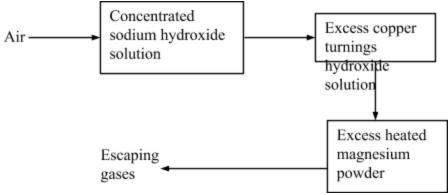
- (i) Select any pair that would react to form a solution of PH 7
- (ii) Identify **two** solutions that would react with aluminium hydroxide. Explain

Air and combustion

1. The set-up below was used to prepare a sample of oxygen gas. Study it and answer the questions that follow.

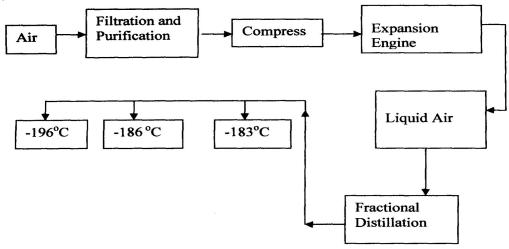


- (i) Complete the diagram to show how Oxygen can be collected
- (ii) Write a chemical equation of the reaction to produce oxygen
- 2. Air was passed through several reagents as shown below:

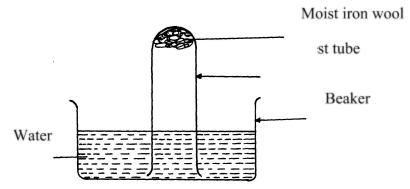


- (a) Write an equation for the reaction which takes place in the chamber containing Magnesium powder
- (b) Name **one** gas which escapes from the chamber containing magnesium powder. Give a reason for your answer

- 3. (a) What is rust?
 - (b) Give **two** methods that can be used to prevent rusting
 - (c) Name **one** substance which speeds up the rusting process
- 4. 3.0g of clean magnesium ribbon 8.0g of clean copper metal were burnt separately in equal volume of air and both metals reacted completely with air;
 - a) State and explain where there was greater change in volume of air Mg = 24 Cu = 64
- b) Write an equation for the reaction between dilute sulphuric acid and product of burnt copper
- 5. Oxygen is obtained on large scale by the fractional distillation of air as shown on the flow chart bellow

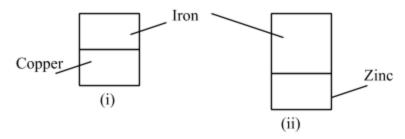


- a) Identify the substance that is removed at the filtration stage
- b) Explain why Carbon (IV) oxide and water are removed before liquefaction of air
- c) Identify the component that is collected at -186°C
- 6. The set-up below was used to study some properties of air.



State and explain **two** observations that would be made at the end of the experiment

7. A form two student in an attempt to stop rusting put copper and Zinc in contact with iron as shown:-



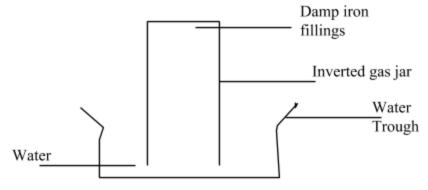
- (a) State whether rusting occurred after one week if the set-ups were left out
- (b) Explain your answer in (a) above
- 8. In an experiment, a piece of magnesium ribbon was cleaned with steel wool. 2.4g of the clean magnesium ribbon was placed in a crucible and completely burnt in oxygen. After cooling the product weighed 4.0g
 - a) Explain why it is necessary to clean magnesium ribbon
 - b) What observation was made in the crucible after burning magnesium ribbon?
 - c) Why was there an increase in mass?

filtrate

- d) Write an equation for the major chemical reaction which took place in the crucible
- e) The product in the crucible was shaken with water and filtered. State and explain the observation which was made when red and blue litmus paper were dropped into the
- 9. In an experiment a gas jar containing some damp iron fillings was inverted in a water trough

containing some water as shown in the diagram below. The set-up was left un-disturbed for three

days. Study it and answer the questions that follow:



- (a) Why were the iron filings moistened?
- b) State and explain the observation made after three days.
- (c) State **two** conclusions made from the experiment.
- d) Draw a labelled set-up of apparatus for the laboratory preparation of oxygen using Sodium Peroxide

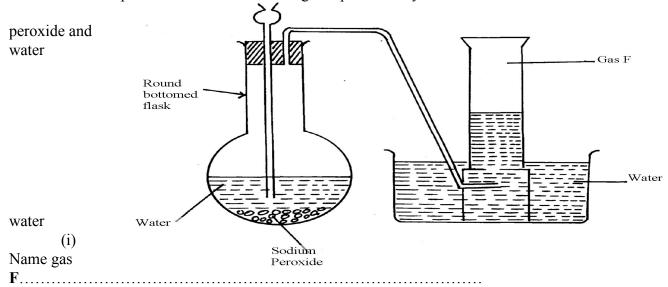
- (e) State two uses of oxygen
- 10. In an experiment, a piece of magnesium ribbon was cleaned with steel wool. 2.4g of the clean

magnesium ribbon was placed in a crucible and completely burnt in oxygen. After cooling the

product weighed 4.0g

- a) Explain why it is necessary to clean magnesium ribbon
- b) What observation was made in the crucible after burning magnesium ribbon?
- c) Why was there an increase in mass?
- d) Write an equation for the major chemical reaction which took place in the crucible
- e) The product in the crucible was shaken with water and filtered. State and explain the observation which was made when red and blue litmus paper were dropped into the filtrate

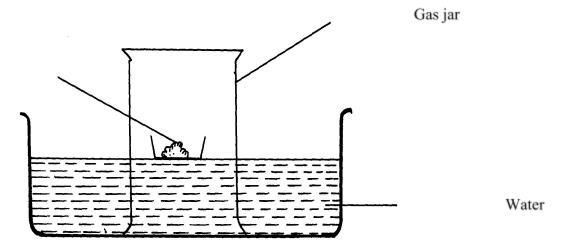
11. The set-up below was used to collect gas **F** produced by the reaction between sodium



(ii) At the end of the experiment, the solution in the round bottomed flask was found to be

a strong base. Explain why this was so

- (iii) Which property of gas F makes it be collected by the method used in the set-up?
- (iv) Give **one** industrial use of gas **F**
- 12. The set-up below was used to investigate properties of the components of air:



- (i) State **two** observations made during the experiment
- (ii) Write **two** chemical equations for the reactions which occurred
- (iii) The experiment was repeated using burning magnesium in place of phosphorous. There was greater rise of water than in the first case. Explain this observation
- (iv) After the two experiments, the water in each trough was tested using blue and red litmus

papers. State and explain the observations of each case.

- (a) Phosphorous experiment
- b) magnesium experiment
- (v) Briefly explain how a sample of nitrogen gas can be isolated from air in the laboratory
- 13. (a) A group of students burnt a piece of Mg ribbon in air and its ash collected in a Petri dish

The ash was found to comprise of magnesium Oxide and Magnesium nitride

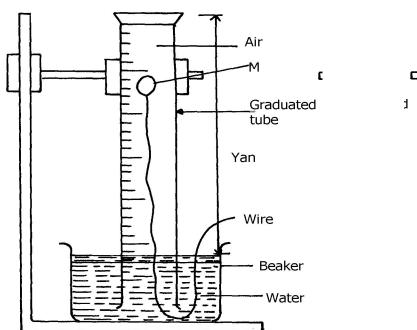
- (i) Write an equation for the reaction leading to formation of the magnesium nitride
- (ii) A little water was added to the products in the Petri dish. State and explain the observation made.
- (iii) A piece of blue litmus paper was dipped into the solution formed in (b) above. State the observation made.

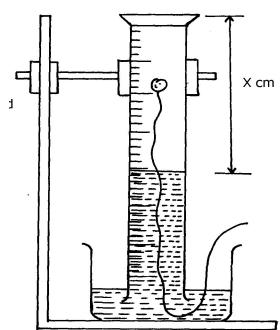
14. A form one class carried out an experiment to determine the active part of air. The diagram

below shows the set-up of the experiment and also the observation made.

(i) At the beginning

(ii)





observation at the end of the experiment

Ycm

(a) (i) Identify substance **M**

(ii) State **two** reasons for the suitability of substance **M** for this experiment

(b) Write the equation for the reaction of substance \mathbf{M} and the active part of air

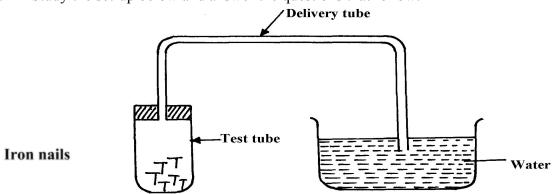
- (c) (i) Using the letters Y and X write an expression for the percentage of the active part of air
 - (ii) The expression in (c)(i) above gives lower value than the expected. Explain
- (d) (i) Explain the observation made when litmus paper is dipped into the beaker at the end of the

experiment

- (ii) Name the active part of air
- (iii) Suggest another method that can be used to determine the active part of air
- 15. A piece of phosphorous was burnt in excess air. The product obtained was shaken with a small

amount of hot water to make a solution

- i) Write an equation for the burning of phosphorus in excess air
- ii) The solution obtained in (b) above as found to have pH of 2. Give reasons for this observation
- 16. Study the set-up below and answer the questions that follow:-



- (a) State **two** observations that would be made after one week. Explain
- (b) Write the equation of the reaction taking place in the test-tube
- 17. Fe₃O₄ and FeO are oxides of iron which can be produced in the laboratory
- (a) Write chemical equation for the reaction which can be used to produce each of the oxides
 - (b) Wire an ionic equation for the reaction between the oxide, Fe₃O₄ and a dilute acid.
- 18. Below is a list of oxides.

MgO, N₂O, K₂O, CaO ans Al₂O₃

Select:-

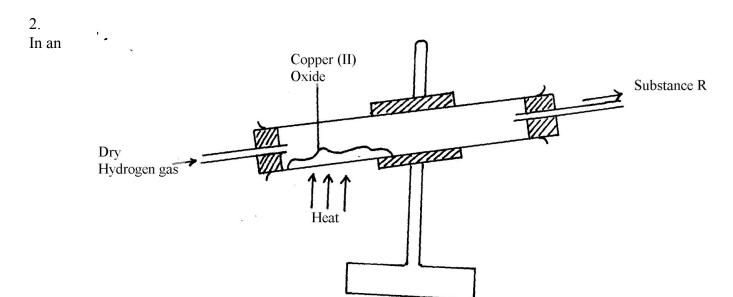
- a) A neutral oxide.
- b) A highly water soluble basic oxide.
- c) An oxide which can react with both sodium hydroxide solution and dilute hydrochloric acid.
- 19. The diagram below shows students set-up for the preparation and collection of oxygen gas

Sodium peroxide

- (a) Name substance X used
- (b) Write an equation to show the reaction of sodium peroxide with the substance named in **1(a)**

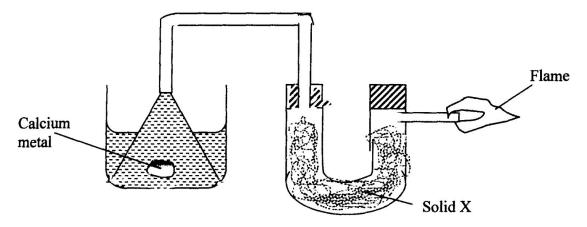
5. Water and hydrogen

- 1. (a) Hydrogen can reduce coppers Oxide but not alluminium oxide. Explain
 - (b) When water reacts with potassium metal the hydrogen produced ignites explosively on the surface of water.
 - (i) What causes this ignition?
 - (ii) Write an equation to show how this ignition occurs



experiment, dry hydrogen gas was passed over hot copper (II) oxide in a combustion tube as shown in the diagram below:-

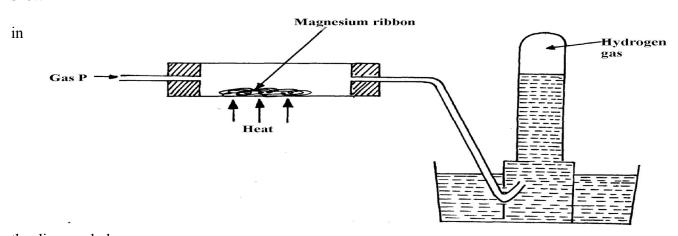
- (a) Complete the diagram to show how the other product, substance ${\bf R}$ could be collected in the laboratory.
- (b) Describe how copper could be obtained from the mixture containing copper (II) oxide



3. The setup below was used to investigate the reaction between metals and water.

| (a) Identify s Solid X | olid X and s | tate its purp | oose | | |
|---------------------------|---------------------|---------------|------|------|--|
| Purpose | | | | | |

- (b) Write a chemical equation for the reaction that produces the flame.
- 4. Gas **P** was passed over heated magnesium ribbon and hydrogen gas was collected as shown

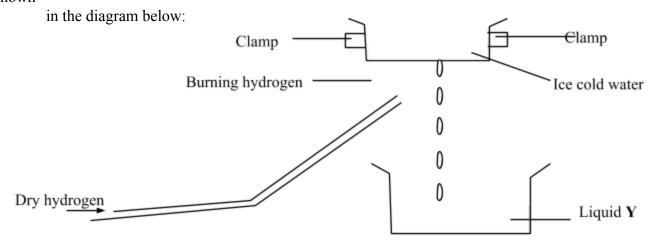


the diagram below:

(i) Name gas P

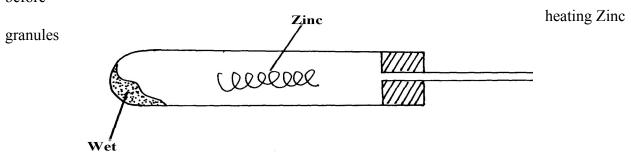
.....

- (ii) Write an equation of the reaction that takes place in the combustion tube
 - (iii) State one precaution necessary at the end of this experiment
- 5. When hydrogen is burnt and the product cooled, the following results are obtained as shown



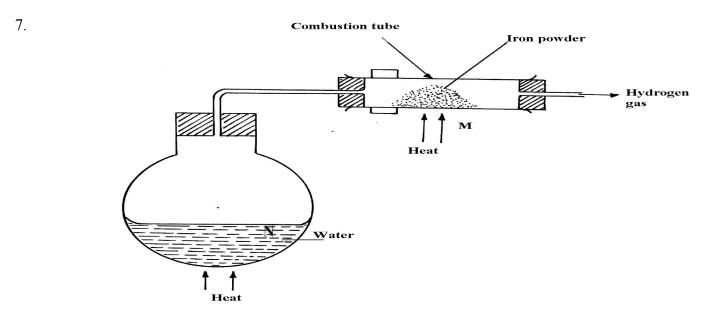
- (a) Write the equation for the formation of liquid \mathbf{Y}
- (b) Give a chemical test for liquid Y

6. Jane set-up the experiment as shown below to collect a gas. The wet sand was heated before

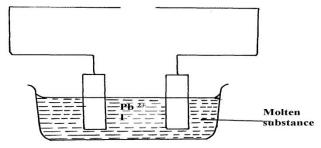


Wet sand

- (a) Complete the diagram for the laboratory preparation of the gas
- (b) Why was it necessary to heat wet sand before heating Zinc granules?



- (a) Between N and M which part should be heated first? Explain
- (b) Write a chemical equation for the reaction occurring in the combustion tube.
- 8. The set-up below was used to investigate electrolysis of a certain molten compound;-



- (a) Complete the circuit by drawing the cell in the gap left in the diagram
- (b) Write half-cell equation to show what happens at the cathode
- (c) Using an arrow show the direction of electron flow in the diagram above

- 9. Hydrogen can be prepared by reacting zinc with dilute hydrochloric acid.
 - a) Write an equation for the reaction.
 - b) Name an appropriate drying agent for hydrogen gas.
 - c) Explain why copper metal cannot be used to prepare hydrogen gas.
 - d) Hydrogen burns in oxygen to form an oxide.
 - (i) Write an equation for the reaction.
- (ii) State **two** precautions that must be taken before the combustion begins and at the end of

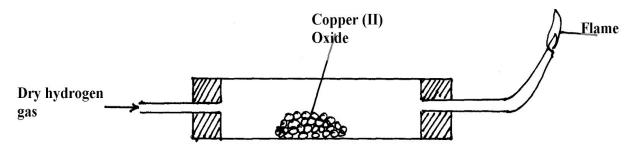
the combustion.

- e) Give **two** uses of hydrogen gas.
- f) When zinc is heated to redness in a current of steam, hydrogen gas is obtained. Write an equation for the reaction.
- g) Element ${\bf Q}$ reacts with dilute acids but not with cold water. Element ${\bf R}$ does not react with

dilute acids. Elements ${\bf S}$ displaces element ${\bf P}$ from its oxide. ${\bf P}$ reacts with cold water. Arrange

the four elements in order of their reactivity, starting with the most reactive.

- h) Explain how hydrogen is used in the manufacture of margarine.
- 10. a) The set-up below is used to investigate the properties of hydrogen.



- i) On the diagram, indicate what should be done for the reaction to occur
- ii) Hydrogen gas is allowed to pass through the tube for some time before it is lit. Explain
- iii) Write an equation for the reaction that occurs in the combustion tube
- iv) When the reaction is complete, hydrogen gas is passed through the apparatus until they cool down. Explain
- v) What property of hydrogen is being investigated?
- vi) What observation confirms the property stated in (v) above?
- vii) Why is zinc oxide not used to investigate this property of hydrogen gas?
- 11. The set up below was used to collect gas **K**, produced by the reaction between water and calcium metal.

| (a) Name gas K | | |
|-----------------------|--|--|
|-----------------------|--|--|

(b) At the end of the experiment, the solution in the beaker was found to be a weak base. Explain
why the solution is a weak base